# Napa River Steelhead and Salmon Monitoring Program 2017-18 Report





## November 2018

#### Prepared by:

Jonathan Koehler and Paul Blank Napa County Resource Conservation District 1303 Jefferson St. Suite 500B Napa, California 94559 www.naparcd.org

#### Acknowledgements

RCD would like to thank the dedicated volunteers that assisted with the rotary screw trap this year: Michael Polenske, Steve Orndorf, Pam Smithers, Kathleen Tschida, Gary Brandl, Wayne Ryan, John Dorenbecher, Nick Magnuson, and Holly Gellerman. RCD would also like to thank Kristen Niesar, Treasury Wine Estates, the Rutherford Dust Society, the Napa County Flood Control and Water Conservation District, the Napa County Wildlife Conservation Commission, Stewart Reid, Damon Goodman (U.S. Fish and Wildlife Service), the California Department of Fish and Wildlife, NOAA Fisheries, and WRA Environmental Consultants for their assistance and support.

#### 2017-18 Funding

The Napa County Resource Conservation District (Napa RCD) is grateful to the following funders:

- California State Coastal Conservancy
- Napa County Flood Control and Water Conservation District (Napa Countywide Stormwater Pollution Prevention Program)
- Napa County Wildlife Conservation Commission
- The Peter A. & Vernice H. Gasser Foundation
- Watershed Information & Conservation Council (WICC) of Napa County
- Napa Valley Vintners
- Private donations

### Contents

Background	L
Smolt Trapping	L
Methods	Ł
Results	ł
Steelhead and Salmon Smolt Catch Rates	5
Steelhead Smolt Size	5
Trapping Efficiency	5
PIT Tagging	1
Methods	7
Results	3
Spawner Surveys	
Methods	)
Results	)
Anticipated Monitoring in 2018-1912	<u>)</u>
List of Appendices	2

#### BACKGROUND

In 2009, the Napa County Resource Conservation District (RCD) began the Napa River Watershed Steelhead and Salmon Monitoring Program (Fish Monitoring Program) with the goal of better understanding steelhead trout and Chinook salmon populations in the Napa River watershed. Since the program was initiated, the RCD has annually monitored smolt abundance, adult returns, juvenile distribution, and genetic diversity, as funding and environmental conditions allowed.

The purpose of our monitoring and research is to provide science-based information to all stakeholders involved in steelhead and salmon management and recovery. In addition to salmonids, the Fish Monitoring Program also generates information on other native fishes and tracks ecological responses to ongoing habitat restoration.

In this annual update, we provide results from our spring downstream migrant trapping (smolt trapping), fall and winter spawner surveys, and operation of our Passive Integrated Transponder (PIT) tag detection system located in the Napa River. Additional information and previous reports can be found on our website at <u>www.naparcd.org/assessment-programs/fisheries-monitoring.</u>

#### **SMOLT TRAPPING**

#### Methods

An 8-foot diameter rotary screw trap (RST) was used to capture steelhead and Chinook smolts in the Napa River in spring 2018 (Figure 1). This was the tenth consecutive year the RCD has operated the RST at the same location, approximately 3.2 kilometers (2 miles) downstream of the Oak Knoll Avenue Bridge (Figure 2). The RST site was selected based on accessibility, landowner cooperation, and its location just above the extent of tidal influence. Approximately 67% (~188 stream kilometers) of the total anadromous salmonid spawning and rearing habitat in the Napa River watershed is located upstream of this site.

The target sampling window for the RST is from March 1 through early June, depending on flow conditions. In spring 2018, the RST was in operation from March 2 through May 25 for a total of 1,767 hours (73.6 days). Sampling was halted on May 25, 2018 due to low flows and diminished catch (Figure 3). While in operation, crews checked the trap at least once per day to process the catch and remove debris. Fish captured in the trap were processed according to the procedures outlined in Appendix B. During high-flow conditions, the trap was checked multiple times per day to reduce the risk of injury or mortality to captured fish. If flows became too high to safely access the site, the trap was disabled. During the spring 2018 season, 10 potential sampling days were missed due to high flow conditions (Figure 4).



Figure 1. Napa River rotary screw trap

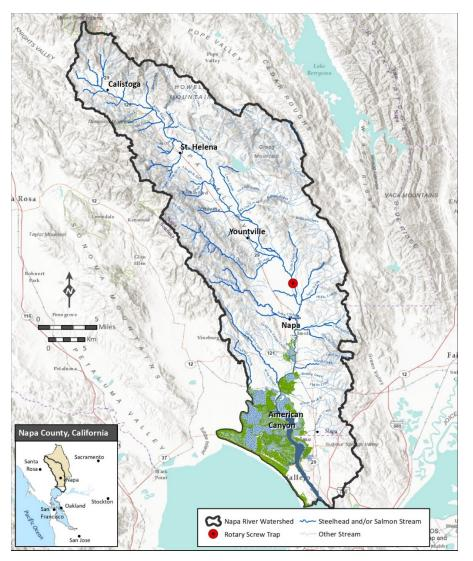
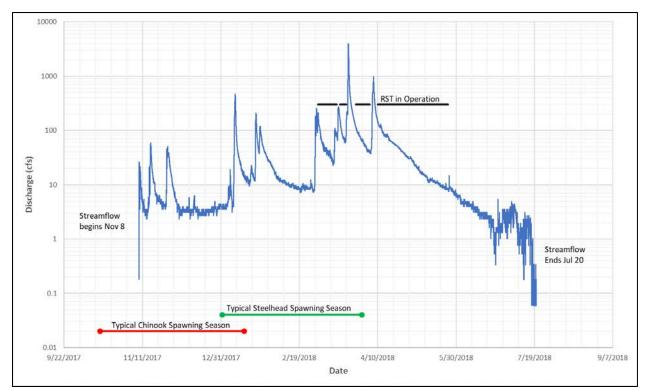
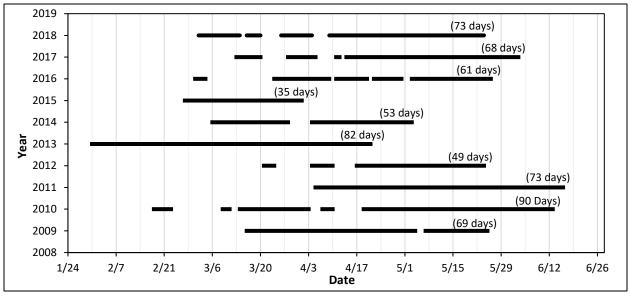


Figure 2. Napa River rotary screw trap location.



**Figure 3.** 2017-18 hydrograph for USGS streamgaging station 11456000 Napa River near St Helena, California, showing storm timing and field work.

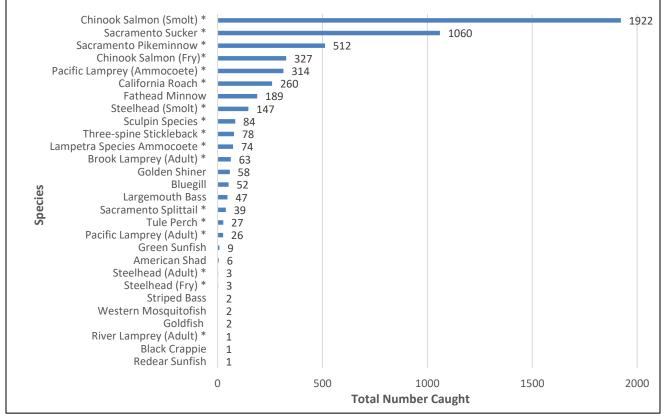


**Figure 4.** Rotary screw trap periods of operation 2009-2018. Note: the total number of sampling days per year is shown in parentheses. Gaps within each sampling year represent periods when the trap was not operated due to high flows or other factors.

Trapping efficiency was estimated based on weekly mark-recapture trials conducted throughout the season. A fraction of the steelhead and Chinook smolts captured in the RST each week were fin clipped, transported in buckets upstream approximately 1 kilometer (0.6 miles), and released back into the river. The number of these marked fish that were subsequently recaptured was then divided by the total number of upstream releases to generate a season-long trap efficiency estimate. Upstream releases were conducted on weekdays only with a two-day break on weekends. The number of fish that were marked and released each week was variable based on catch rates. Trap efficiency estimates were not able to be calculated during weeks with low or no catch.

#### Results

During the spring 2018 season, 23 fish species were captured in the RST, including 12 natives and 11 non-natives (Figure 5). Pacific lamprey macrothalmia were by far the most abundant fish captured (Figure 6); however, due to their extreme abundance and challenging physical characteristics (i.e. difficult to hold and identify), an accurate count was not possible. During the first week of operation, an estimated 5,000 Pacific lamprey macrothalmia were captured, and a second pulse of approximately 2,500 were captured two weeks later. Since these counts represent very rough estimates, abundances for this species/life stage were not included in any of the quantitative data analysis for this year. Excluding Pacific lamprey macrothalmia, native fishes comprised 93% of the remaining total catch (n=4,974) and non-native fishes accounted for 7% of the total catch (n=370).



**Figure 5.** 2018 RST season catch totals excluding lamprey macrothalmia, which were too abundant to count. \*Native species



Figure 6. Pacific lamprey macrothalmia

#### Steelhead and Salmon Smolt Catch Rates

Steelhead smolt catch-per-unit-effort (CPUE) showed an increasing trend in 2018 and was the fourth highest value in the program's 10-year record (Figure 7). CPUE from 2009 to 2012 exhibited a stable or slightly increasing trend, followed by notably lower catch rates from 2013-2017. Drought conditions persisted in the region from 2013-2016, so the increased catch in 2018 may represent a recovery (albeit relatively slight) from those low rainfall years.

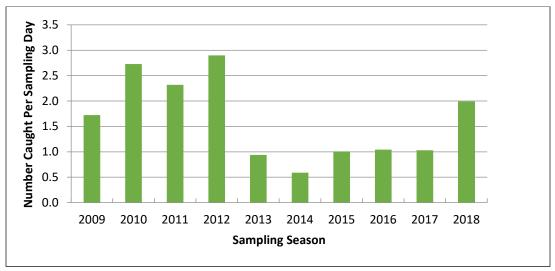


Figure 7. Steelhead smolt catch rates (CPUE) 2009-2018.

The 2018 CPUE for Chinook smolts declined from 2017, but it was still the third highest value in the program's 10-year record (Figure 8). The year-to-year variability in Chinook abundance suggests that the Napa River population is relatively small and especially affected by (1) natural fluctuations in rainfall and runoff quantity and timing, and (2) inputs of stray salmon (i.e. adult fish from other river systems or hatcheries that enter the Napa River) that spawn in the watershed in an any given year.

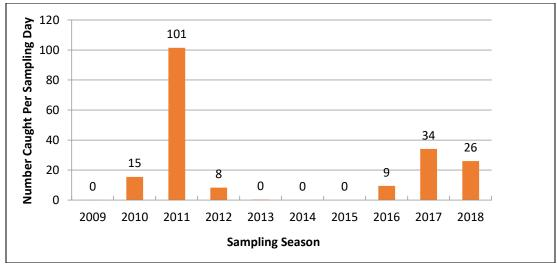
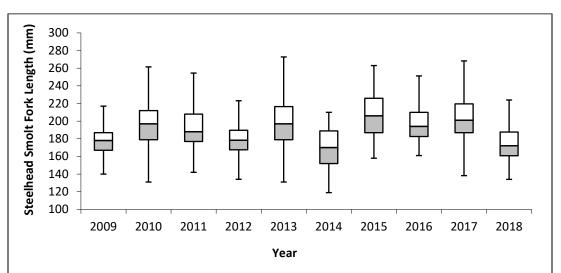


Figure 8. Chinook salmon smolt catch rates (CPUE) 2009-2018.

#### Steelhead Smolt Size

The 2018 median steelhead smolt fork length was 172 millimeters (6.8 inches), which was less than the previous 9-year average of 190 millimeters (7.5 inches). Median steelhead smolt size has remained relatively stable during the monitoring program's 10-year history, despite considerable variation in environmental conditions (Figure 9).

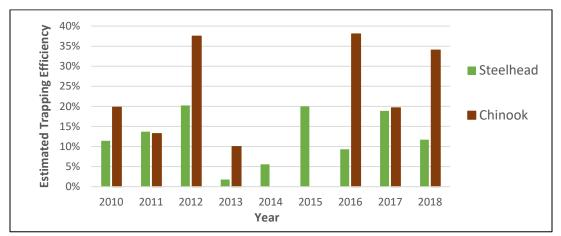


**Figure 9.** Steelhead smolt fork lengths from the Napa River rotary screw trap 2009-2018. The bottom and top of each box are the 25<sup>th</sup> and 75<sup>th</sup> percentiles respectively. The line near the middle of each box is the median, and the vertical lines (whiskers) represent the lowest and highest values within 1.5 times the inter-quartile range.

#### Trapping Efficiency

During the 2018 season, a total of 111 steelhead smolts and 635 Chinook salmon smolts were marked and released upstream to generate weekly and season-long trapping efficiency estimates (Table 1). Of these marked fish, 13 steelhead and 216 Chinook were recaptured, yielding season-long trap efficiency

estimates of 13% for steelhead and 35% for Chinook (Figure 10). The average trapping efficiency during the previous 8-year period was 13% for steelhead and approximately 23% for Chinook.



**Figure 10.** Rotary screw trap season-long trapping efficiency estimates for steelhead and Chinook salmon smolts 2010-2018.

<b>Table 1.</b> Total number of smolts captured, released upstream, and recaptured by the rotary screw trap 2010-2018.
Note: efficiency releases were not conducted for the 2009 season.

		Stee	elhead			Chinook						
Year	Total smolts captured	Marked smolts released upstream	Smolts recaptured	Trapping efficiency estimate	Total smolts captured	Marked smolts released upstream	Smolts recaptured	Trapping efficiency estimate				
2010	242	201	23	11%	1,371	702	139	20%				
2011	166	95	13	14%	7,265	914	121	13%				
2012	142	84	17	20%	406	272	102	38%				
2013	77	56	1	2%	19	10	1	10%				
2014	31	18	1	6%	0	0	0	-				
2015	34	25	5	20%	0	0	0	-				
2016	64	43	4	9%	580	289	110	38%				
2017	70	53	10	19%	2,315	575	113	20%				
2018	147	111	13	13%	1,922	216	635	35%				

#### **PIT TAGGING**

#### Methods

Passive Inductive Transponder (PIT) tags were used to uniquely identify and track individual steelhead through time. Smolts larger than 130 mm fork length were anesthetized and implanted with 12 mm

half-duplex (HDX) tags using a BioMark injection gun. Tagged fish were then scanned with a handheld tag reader and the unique code was recorded in the RCD's database.

In fall 2017, RCD constructed a new pair of stationary PIT tag antenna loops in the Napa River approximately 20 meters upstream of the RST (Figure 11). The new antennas were installed to replace the RCD's old single loop antenna that had been in use since 2013 at the same location but was destroyed by high flows in early 2017. The new paired antennas were powered by solar-charged batteries and remained in good operating condition continuously throughout the 2018 smolt trapping/tagging season.



Figure 11. Paired PIT tag antenna loops in the Napa River.

#### Results

During the 2018 out-migrant trapping season, 142 steelhead smolts were implanted with PIT tags, bringing the total over the past five years to 423 (Table 2). On March 1, 2018, the Napa River PIT tag antennas detected two adult steelhead that had originally been tagged and released as smolts on April 1, 2016 and April 2, 2016. These PIT tag detections represent the first confirmed evidence of return-spawning by steelhead in the Napa River that we are aware of. One of the adult steelhead was determined to be traveling upstream based on the sequence of records for each antenna (i.e. detected at the downstream loop first followed by detection at the upstream loop). The other fish was detected by only one of the two antennas, and therefore direction-of-travel could not be determined.

Year	Tagging Location	Smolts tagged	PIT Tag Antenna Detections	Detection Notes
2013	Napa River	59	0	
2014	Napa River	26	0	
2014	Sulphur Creek	1	1	Tagged in Sulphur Creek 3/10/2014 and detected at Napa River antenna 3/15/2014
2014	York Creek	1	0	
2015	Napa River	33	0	
2015	Sulphur Creek	19	1	Tagged in Sulphur Creek 4/10/2015 and detected at Napa River antenna 4/26/2016
2015	York Creek	12	0	
2016	Napa River	64	2	Two steelhead tagged as smolts in 2016 were detected swimming upstream in April 2018.
2017	Napa River	66	-	PIT tag antenna not operational
2018	Napa River	142	-	New paired antennas operational all season

**Table 2.** Steelhead PIT tagging results from 2013-2018.

#### **SPAWNER SURVEYS**

#### Methods

Spawner surveys for Chinook salmon are conducted November - January and focus on the mainstem Napa River and valley-floor reaches of larger tributary streams. Steelhead spawner surveys are typically conducted January - April and extend from the valley floor to the headwaters of tributary streams. In low-flow and/or low-abundance years, RCD conducts reconnaissance surveys of known spawning and aggregation areas to determine if full protocol-level spawner surveys are warranted. Protocol-level spawner surveys involve walking or boating the channel and recording geographic coordinates and other details for all spawning redds, live fish, and carcasses encountered. Tissue samples, otoliths, and heads (for coded-wire-tag recovery) are collected from carcasses whenever possible.

#### Results

Flow conditions in the Napa River were very low throughout the 2017-18 Chinook salmon spawning season with only a few small storms occurring from October through early January (Figure 4). RCD conducted a total of 8 reconnaissance surveys throughout the Napa River watershed (Figure 12) in November and December 2017 following each of these small storm events. Chinook salmon were not observed during any of the reconnaissance surveys, and therefore full protocol-level spawner surveys were not deemed necessary.

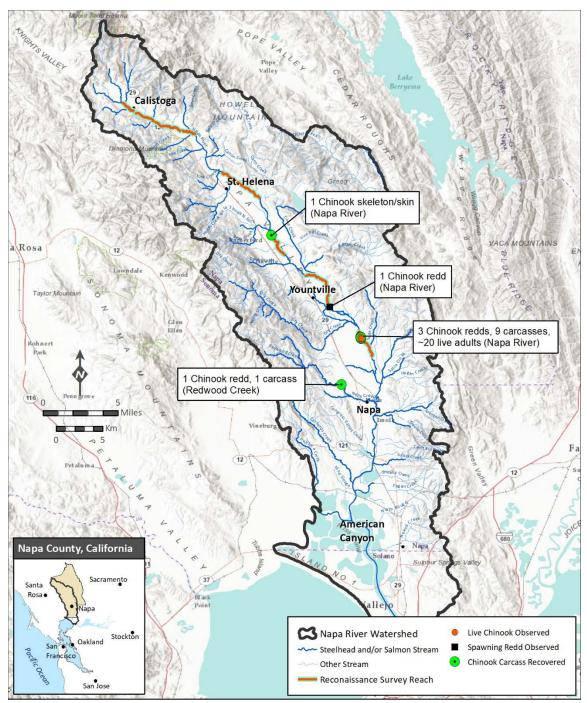


Figure 12. 2017-18 Reconnaissance survey locations and results.

RCD conducted two steelhead spawner surveys in Bale Slough and Bear Creek in spring 2018 as part of a watershed planning project for that sub-watershed. No evidence of steelhead spawning was observed during either survey. No other steelhead spawner surveys were conducted during the 2017-18 season.

A private landowner contacted the RCD in mid-November to report a small group of salmon (approximately 20) spawning in the Napa River about 1 mile south of the Oak Knoll Avenue Bridge. We

were able to collect 9 carcasses and partial skeletons from this location and document 3 redds within several hundred linear feet. Several of the fish were missing adipose fins, indicating likely hatchery origin. Tissue samples were collected from all carcasses and skeletons. Otoliths were collected from those carcasses with intact heads, and the remaining portion of the head/snout was removed and retained for coded-wire-tag analysis.

RCD was contacted by another private landowner in early December within the Napa city limits who observed salmon spawning in Redwood Creek. We documented one fully constructed redd at the site and recovered a Chinook carcass nearby. The carcass was missing its adipose fin, indicating hatchery origin. A tissue sample and otoliths were collected, and the head was removed and retained for codedwire-tag analysis.

The other two observations of salmon spawning activity occurred while doing unrelated fieldwork in the Napa River on January 17, 2018. We observed a single Chinook redd within the Oakville-to-Oak Knoll restoration project reach, and a partial Chinook skeleton (skin and fins) within the Rutherford restoration project reach.

A total of 6 Chinook salmon heads were recovered from carcasses and partial skeletons and sent to the CDFW laboratory in Healdsburg, California for coded-wire-tag recovery. Coded wire tags were found in 3 of the heads, providing information on the hatchery origin of these fish (Table 3).

		1	/					
Date Collected	Species	Stream	ID Code	Adipose Fin	СМТ	Brood Year	Hatchery of Origin	Release Site
12/3/17	Chinook	Napa R.	NR-CHA- 17-4	Missing	060661	2014	Mokelumne R.	Moss Landing
12/4/17	Chinook	Napa R.	NR-CHA- 17-6	Unknown	none found	-	-	-
12/4/17	Chinook	Napa R.	NR-CHA- 17-7	Unknown	060764	2015	Mokelumne R.	Golden Gate Bridge
12/4/17	Chinook	Napa R.	NR-CHA- 17-8	Unknown	none found	-	-	-
12/4/17	Chinook	Napa R.	NR-CHA- 17-9	Unknown	none found	-	-	-
12/7/17	Chinook	Redwood Cr.	RE-CHA- 17-1	Missing	060662	2014	Feather R.	Half Moon Bay

 Table 3. Chinook salmon heads analyzed for coded-wire-tags

#### ANTICIPATED MONITORING IN 2018-19

RCD and our project partners have secured funding to conduct the following fish monitoring activities in 2018-19:

- 1. Continue daily operation of the RST at the same location using the same protocols beginning on March 1, 2019 and extending through approximately early June
- 2. PIT tag up to 300 steelhead smolts captured in the RST
- 3. Continue operation and routine maintenance of the Napa River PIT tag antennas
- 4. Conduct spawner surveys in the mainstem Napa River as flow conditions allow

#### LIST OF APPENDICES

Appendix A: Rotary Screw Trap Season Totals 2009-2018

Appendix B: Smolt Trap Processing Procedure

## Appendix A: Rotary Screw Trap Season Totals 2009-2018

#### Native Fishes

Common Name	Scientific Name	2009	2010	2011	2012	2013	2014	2015	2016	2017	2018	Total
Steelhead / Rainbow trout	Oncorhynchus mykiss											
Fry / Parr (<130 mm)		941	94	7	152	3,025	303	35	11	6	32	4,606
Smolt (>130mm)		119	251	175	160	77	31	34	64	70	147	1,128
Adult or Resident (>300 mm)		0	3	4	0	3	0	0	3	6	3	22
Chinook Salmon	Oncorhynchus tshawytscha											
Parr / Smolt		1	1,520	7,377	488	19	0	0	580	2,315	1,922	14,222
Kokanee/ Sockeye Salmon	Oncorhynchus nerka											
Parr / Smolt		0	342	0	0	0	0	0	0	0	0	342
Pacific Lamprey	Entosphenus tridentatus											
Adult		25	11	38	64	9	14	11	143	31	26	372
Macrothalmia <sup>1,2</sup>		-	-	-	-	1	0	0	3	0	7,203	7,207
Ammocete <sup>1</sup>		-	-	-	9	4	7	30	54	45	314	463
River Lamprey	Lampetra ayresi											
Adult <sup>1</sup>		-	2	21	9	3	0	0	86	46	1	168
Macrothalmia <sup>1</sup>		-	-	-	-	15	0	0	1	0	5	21
Brook Lamprey (Adult <sup>1</sup> )	Lampetra richardsoni	-	0	64	7	174	120	87	77	38	63	630
Lampetra Sp. Ammocete <sup>1</sup>	Lampetra sp.	-	-	-	19	108	46	40	136	70	74	493
Sacramento Splittail	Pogonichthys macrolepidotus	2	6	0	1	26	0	6	0	6	39	86
Hardhead	Mylopharodon conocephalus	0	0	1	0	0	1	1	0	0	0	3
Sacramento Pikeminnow	Ptychocheilus grandis	28	87	192	191	33	12	4	27	200	512	1,286
California Roach <sup>2</sup>	Hesperoleucus symmetricus	4,744	3,571	336	330	498	691	253	548	249	260	11,480
Sacramento Sucker	Catostomus occidentalis	82	419	207	33	78	42	61	166	284	1,060	2,432
Tule Perch	Hysterocarpus traski	6	28	30	20	17	8	6	78	51	27	271
Sculpin sp.	Cottus sp.	242	124	62	66	329	184	20	51	53	84	1,215
Three-spine Stickleback	Gasterosteus aculeatus	116	76	273	50	34	37	14	3,329	465	78	4,472

<sup>1</sup> Juvenile and larval lamprey as well as adult river and brook lampreys were only differentiated consistently beginning with the 2012 season.

<sup>2</sup> Includes estimated numbers during periods of high abundance.

Redear Sunfish         Lepamis microlophus         0         8         0         0         1         9         8         2         1         29           Pumpkinseed         Lepamis gibabaus         0         0         1         0         0         0         0         0         0         0         0         0         0         0         0         1           Green Sunfish         Lepamis cyanellus         0         2         5         0         0         19         2         10         15         9         62           Back Crappie         Promoxin informacultus         1         0         1         1         0         1         1         0         1         1         1         1         1         1         2         47         61           Western Mosquitofish         Gambulsa affinis         1         0         2         3         1         0         0         0         0         0         1         10           Threadfin Shad         Alosa sapidissima         0         0         0         0         0         0         0         0         0         0         0         0         0         0	Common Name	Scientific Name	2009	2010	2011	2012	2013	2014	2015	2016	2017	2018	Total
Pumpkinseed         Lepomis gibbous         0         0         1         0         0         0         0         0         0         0         1           Green Sunfish         Lepomis cynenlus         0         2         5         0         0         19         2         10         15         9         62           Black Crappie         Pomosis nigronaculatus         1         0         1         1         0         1         1         0         1         <	Bluegill	Lepomis macrochirus	29	100	86	41	11	107	24	221	130	52	801
Green Sunfish         Leponis regranellus         0         2         5         0         0         19         2         10         15         9         62           Bick Crappie         Pomoxis nigromaculatus         1         0         1         1         1         0         1         1         0         1         1         1         0         1         1         7         1         14           Largemouth Bass         Micropterus salmoldes         2         1         4         3         0         0         1         1         2         47         61           Western Mosquitofish         Gambusia affinis         1         0         2         3         1         0         0         0         0         0         0         0         1         1         0         10           Threadfin Shad         Dorasoma petenense         0         2         3         1         0	Redear Sunfish	Lepomis microlophus	0	8	0	0	0	1	9	8	2	1	29
Black Crappie         Pomoxis nigromaculatus         1         0         1         1         0         1         1         0         1         1         7         1         14           Largemouth Bass         Micropterus solmoides         2         1         4         3         0         0         1         1         2         47         61           Western Mosquitofish         Gambusia affinis         1         0         2         3         1         0	Pumpkinseed	Lepomis gibbosus	0	0	1	0	0	0	0	0	0	0	1
Largemouth Bass       Micropterus solmoides       2       1       4       3       0       0       1       1       2       47       61         Western Mosquitofish       Gambusia affinis       1       0       2       3       1       1       0       4       1       2       15         Wakasagi       Hypomesus nipponensis       0       9       0       0       0       0       0       0       1       10       10         Threadin Shad       Dorosoma petenense       0       2       3       1       0	Green Sunfish	Lepomis cyanellus	0	2	5	0	0	19	2	10	15	9	62
Western Mosquitofish         Gambusia affinis         1         0         2         3         1         1         0         4         1         2         15           Wakasagi         Hypomesus nipponensis         0         9         0         0         0         0         0         0         0         0         0         1         10           Threadfin Shad         Dorosoma petenense         0         2         3         1         0         1         0         0         0         0         0         0         0         0         0         0         0         0         0         0         0         0	Black Crappie	Pomoxis nigromaculatus	1	0	1	1	1	0	1	1	7	1	14
Wakasagi         Hypomesus nipponensis         0         9         0         0         0         0         0         0         1         10           Threadfin Shad         Dorosoma petenense         0         2         3         1         0         0         4         0         0         10           American Shad         Alosa sapidissima         0         0         0         0         0         0         0         14         11         0         38           Fathead Minnow         Pimephales promelas         2         4         20         0         2         2         12         11         74         189         316           Common Carp         Cyprinus carpio         1         0         1         0         0         0         0         0         0         0         0         0         0         0         0         0         0         1         0         1         0         0	Largemouth Bass	Micropterus salmoides	2	1	4	3	0	0	1	1	2	47	61
Threadfin Shad         Dorosoma petenense         0         2         3         1         0         0         4         0         0         10           American Shad         Alosa sapidissima         0         10           Mississippi Silverside         Menidia beryllina         0         12         1         0         0         0         0         14         11         0         38           Fathead Minnow         Pimepholes prometas         2         4         20         0         2         2         12         11         74         189         316           Commo Carp         Cyprinus carpio         1         0 <t< td=""><td>Western Mosquitofish</td><td>Gambusia affinis</td><td>1</td><td>0</td><td>2</td><td>3</td><td>1</td><td>1</td><td>0</td><td>4</td><td>1</td><td>2</td><td>15</td></t<>	Western Mosquitofish	Gambusia affinis	1	0	2	3	1	1	0	4	1	2	15
American Shad         Alosa sapidifssima         0         1         0         38           Fathead Minnow         Pimephales promelas         2         4         20         0         2         2         12         11         74         189         316           Common Carp         Cyprinus carpio         1         0	Wakasagi	Hypomesus nipponensis	0	9	0	0	0	0	0	0	0	1	10
Mississippi Silverside         Menidia beryllina         0         12         1         0         0         0         14         11         0         38           Fathead Minnow         Pimephales promelas         2         4         20         0         2         2         12         11         74         189         316           Common Carp         Cyprinus carpio         1         0	Threadfin Shad	Dorosoma petenense	0	2	3	1	0	0	0	4	0	0	10
Fathead MinnowPimephales promelas2420022121174189316Commo CarpCyprinus carpio10000000001Golden ShinerNotemigonus crysoleucas1111812221462758160White CatfishAmeiurus catus010100000002Brown BullheadAmeiurus nebulosus233302033019Channel CatfishIctalurus punctatus10000000001Striped BassMorone saxatilis320100000001Adult125201993739Pacific Chorus Frog (Larvae)Pseudacris regilla03103791281233074164441291021Red Swamp CrayfishPacifastacus leniusculus3103791281233074164441291021Red-eared Silder TurtleTrachemys scripta elegans0311101171631	American Shad	Alosa sapidissima	0	0	0	0	0	0	0	0	6	6	12
Common CarpCyprinus carpio1000000000001Golden ShinerNotemigonus crysoleucas1111812221462758160White CatfishAmeiurus catus0101000000203302Brown BullheadAmeiurus nebulosus233302033019Channel CatfishIctalurus punctatus1000000001Striped BassMorone saxatilis320100083219Non-Fish TaxaBullfrogLithobates catesbeianaLarvae5001,401632111542553685601,4578326170Adult125201993739Pacific Chorus Frog (Larvae)Pseudacris regilla032000000032California Toad (Adult)Anaxyrus boreas00000000321233074164441291021Red Swamp CrayfishProcambarus clarkii402337846131032515140283	Mississippi Silverside	Menidia beryllina	0	12	1	0	0	0	0	14	11	0	38
Anticide         Notemigons crysoleucas         1         11         18         1         22         2         14         6         27         58         160           White Catfish         Ameiurus catus         0         1         0         1         0         0         0         0         0         0         2         3         3         0         1         0 <td>Fathead Minnow</td> <td>Pimephales promelas</td> <td>2</td> <td>4</td> <td>20</td> <td>0</td> <td>2</td> <td>2</td> <td>12</td> <td>11</td> <td>74</td> <td>189</td> <td>316</td>	Fathead Minnow	Pimephales promelas	2	4	20	0	2	2	12	11	74	189	316
Mite Catfish         Ameiurus catus         0         1         0         1         0         0         0         0         0         0         2           Brown Bullhead         Ameiurus nebulosus         2         3         3         3         0         2         0         3         3         0         19           Channel Catfish         Ictalurus punctatus         1         0         1         1 <t< td=""><td>Common Carp</td><td>Cyprinus carpio</td><td>1</td><td>0</td><td>0</td><td>0</td><td>0</td><td>0</td><td>0</td><td>0</td><td>0</td><td>0</td><td>1</td></t<>	Common Carp	Cyprinus carpio	1	0	0	0	0	0	0	0	0	0	1
Brown Bullhead         Ameiurus nebulosus         2         3         3         3         0         2         0         3         3         0         19           Channel Catfish         Ictalurus punctatus         1         0 </td <td>Golden Shiner</td> <td>Notemigonus crysoleucas</td> <td>1</td> <td>11</td> <td>18</td> <td>1</td> <td>22</td> <td>2</td> <td>14</td> <td>6</td> <td>27</td> <td>58</td> <td>160</td>	Golden Shiner	Notemigonus crysoleucas	1	11	18	1	22	2	14	6	27	58	160
Channel Catfish         Ictalurus punctatus         1         0         0         0         0         0         0         0         0         0         0         0         1           Striped Bass         Morone saxatilis         3         2         0         1         0         0         0         0         8         3         2         19           Non-Fish Taxa         Non-Fish Taxa         Non-Fish Taxa         Non-Fish Taxa         Non-Fish Taxa         Non-Fish Taxa         500         1,401         632         111         54         255         368         560         1,457         832         6170           Adult         1         2         5         2         0         1         9         9         3         7         39           Pacific Chorus Frog (Larvae)         Pseudacris regilla         0         32         0         0         0         0         0         0         0         3         7         39           Pacific Chorus Frog (Larvae)         Pseudacris regilla         0         32         0         0         0         0         0         0         0         0         0         0         0         0         0 </td <td>White Catfish</td> <td>Ameiurus catus</td> <td>0</td> <td>1</td> <td>0</td> <td>1</td> <td>0</td> <td>0</td> <td>0</td> <td>0</td> <td>0</td> <td>0</td> <td>2</td>	White Catfish	Ameiurus catus	0	1	0	1	0	0	0	0	0	0	2
Striped Bass         Morone saxatilis         3         2         0         1         0         0         8         3         2         19           Non-Fish Taxa         Non-Fish Taxa         Striped Bass         Lithobates catesbeiana         Vertice	Brown Bullhead	Ameiurus nebulosus	2	3	3	3	0	2	0	3	3	0	19
Non-Fish Taxa           Bullfrog         Lithobates catesbeiana           Larvae         500         1,401         632         111         54         255         368         560         1,457         832         6170           Adult         1         2         5         2         0         1         9         9         3         7         39           Pacific Chorus Frog (Larvae)         Pseudacris regilla         0         32         0         0         0         0         0         0         0         3         7         39           Pacific Chorus Frog (Larvae)         Pseudacris regilla         0         32         0         0         0         0         0         0         32         307         30         30         32         307         30         30         32         307         30         30         30         32         33         33         33         33         33         33         33         33         33         33         33         33         33         33         33         33         307         41         64         44         129         1021           Red Swamp Crayfish	Channel Catfish	Ictalurus punctatus	1	0	0	0	0	0	0	0	0	0	1
Bullfrog         Lithobates catesbeiana           Larvae         500         1,401         632         111         54         255         368         560         1,457         832         6170           Adult         1         2         5         2         0         1         9         9         3         7         39           Pacific Chorus Frog (Larvae)         Pseudacris regilla         0         32         0         0         0         0         0         0         0         32         36           California Toad (Adult)         Anaxyrus boreas         0         0         0         0         0         0         0         32         307         128         123         307         41         64         44         129         1021           Signal Crayfish         Procambarus clarkii         40         233         78         46         13         103         25         151         40         283         1012           Red-eared Slider Turtle         Trachemys scripta elegans         0         3         1         1         1         0         1         1         6         31	Striped Bass	Morone saxatilis	3	2	0	1	0	0	0	8	3	2	19
Larvae5001,401632111542553685601,4578326170Adult125201993739Pacific Chorus Frog (Larvae)Pseudacris regilla032000000032California Toad (Adult)Anaxyrus boreas000000012138Signal CrayfishPacifastacus leniusculus3103791281233074164441291021Red-swamp CrayfishProcambarus clarkii4023378461310325151402831012Red-eared Slider TurtleTrachemys scripta elegans0311101171631	Non-Fish Taxa												
Adult125201993739Pacific Chorus Frog (Larvae)Pseudacris regilla0320000000032California Toad (Adult)Anaxyrus boreas00000000112138Signal CrayfishPacifastacus leniusculus3103791281233074164441291021Red Swamp CrayfishProcambarus clarkii4023378461310325151402831012Red-eared Slider TurtleTrachemys scripta elegans0311101171631	Bullfrog	Lithobates catesbeiana											
Pacific Chorus Frog (Larvae)Pseudacris regilla032000000032California Toad (Adult)Anaxyrus boreas00000000032Signal CrayfishPacifastacus leniusculus3103791281233074164441291021Red Swamp CrayfishProcambarus clarkii4023378461310325151402831012Red-eared Slider TurtleTrachemys scripta elegans0311101171631	Larvae		500	1,401	632	111	54	255	368	560	1,457	832	6170
California Toad (Adult)       Anaxyrus boreas       0       0       0       0       0       0       6       11       21       38         Signal Crayfish       Pacifastacus leniusculus       3       103       79       128       123       307       41       64       44       129       1021         Red Swamp Crayfish       Procambarus clarkii       40       233       78       46       13       103       25       151       40       283       1012         Red-eared Slider Turtle       Trachemys scripta elegans       0       3       1       1       1       0       1       17       1       6       31	Adult		1	2	5	2	0	1	9	9		7	39
Signal Crayfish       Pacifastacus leniusculus       3       103       79       128       123       307       41       64       44       129       1021         Red Swamp Crayfish       Procambarus clarkii       40       233       78       46       13       103       25       151       40       283       1012         Red-eared Slider Turtle       Trachemys scripta elegans       0       3       1       1       1       0       1       17       1       66       31	Pacific Chorus Frog (Larvae)	Pseudacris regilla	0	32	0	0	0	0	0	0	0	0	32
Red Swamp Crayfish         Procambarus clarkii         40         233         78         46         13         103         25         151         40         283         1012           Red-eared Slider Turtle         Trachemys scripta elegans         0         3         1         1         1         0         1         17         1         6         31	California Toad (Adult)	Anaxyrus boreas	0	0	0	0	0	0	0	6	11	21	38
Red-eared Slider TurtleTrachemys scripta elegans031101171631	Signal Crayfish	Pacifastacus leniusculus	3	103	79	128	123	307	41	64	44	129	1021
	Red Swamp Crayfish	Procambarus clarkii	40	233	78	46	13	103	25	151	40	283	1012
Western Pond Turtle         Actinemys marmorata         2         1         1         1         1         2         4         2         3         18	Red-eared Slider Turtle	Trachemys scripta elegans	0	3	1	1	1	0	1	17	1	6	31
	Western Pond Turtle	Actinemys marmorata	2	1	1	1	1	1	2	4	2	3	18

Non-Native Fishes and Non-Fish Taxa

## Appendix B: Smolt Trap Processing Procedure

Species	Life Stage	Mark/ Recapture	Number per day	Processing Procedure	Release location	Data Entry
	<b>FRY</b> ≤ 40mm	-	All	Count and release	Downstream	QTally
	<b>PARR</b> 40 - 130 mm	-	All	Count and release	Downstream	QTally
		NEW	First 30	<ol> <li>Anesthetize and record length / weight</li> <li>Apply pelvic fin clip and record unique genetics ID #</li> <li>Insert PIT tag and record tag #</li> </ol>	Upstream (Mon-Fri) Downstream (Sat, Sun)	QTally Excel (steelhead)
Steelhead*	<b>SMOLT</b> ≥ 130 mm		31+	Count and release	Downstream	QTally
Steemeau	_ 100 mm	RECAP	All	<ol> <li>Do not anesthetize</li> <li>Scan for PIT tag and record tag # if detected</li> <li>Record fin clip location, life stage, and notes on condition</li> </ol>	Downstream	Excel (steelhead) Excel (trap efficiency)
	<b>ADULT</b> ≥ 300mm	-	All	<ol> <li>Do not anesthetize</li> <li>Scan for PIT tag and record tag # if detected</li> <li>Record sex, estimated length, and any fin clips observed</li> <li>Collect caudal fin clip and record unique genetics ID #</li> <li>Take pictures of fish while holding in water</li> </ol>	Downstream	QTally Excel (steelhead)
	<b>FRY</b> ≤ 40mm	-	All	Count and release	Downstream	QTally
Chinook (or other	PARR /	NEW	First 20	<ol> <li>Anesthetize and record length / weight</li> <li>Apply upper caudal fin clip and record pooled genetics ID #</li> </ol>	Upstream (Mon-Fri) Downstream (Sat, Sun)	QTally Excel (chinook)
salmon)	<b>SMOLT</b> ≥ 40 mm		21+	Count and release	Downstream	QTally
	2 40 11111	RECAP	All	Count and release	Downstream	QTally Excel (trap efficiency)
River Lamprey	Adult	-	All	<ol> <li>Anesthetize and record total length, sex, and maturity</li> <li>Take photo on measuring tray</li> </ol>	Downstream	QTally Excel (lamprey)
Pacific Lamprey	Adult	-	All	Record maturity, sex, and notes on condition	Downstream	QTally Excel (lamprey)
All other species	All	-	All	Count and release	Downstream	QTally Excel (0+ abundance)