Drought & El Nino Update

Napa County Flood Control and Water Conservation

District

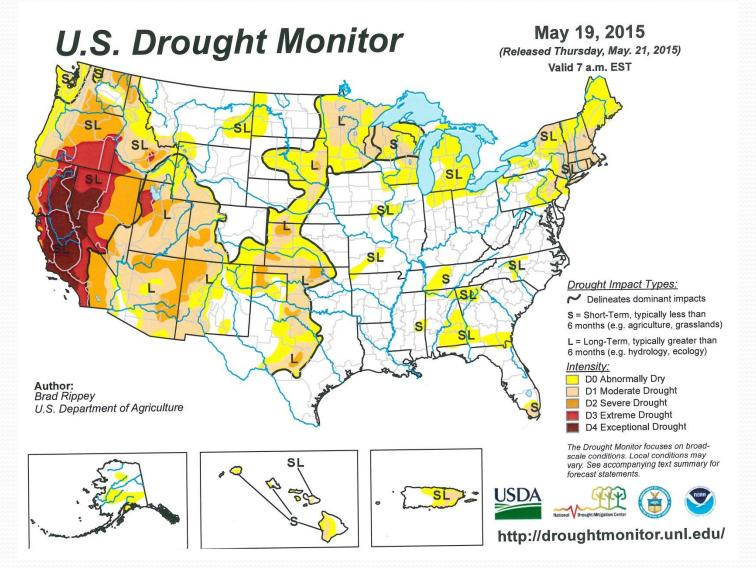
WICC Meeting

November 19, 2015

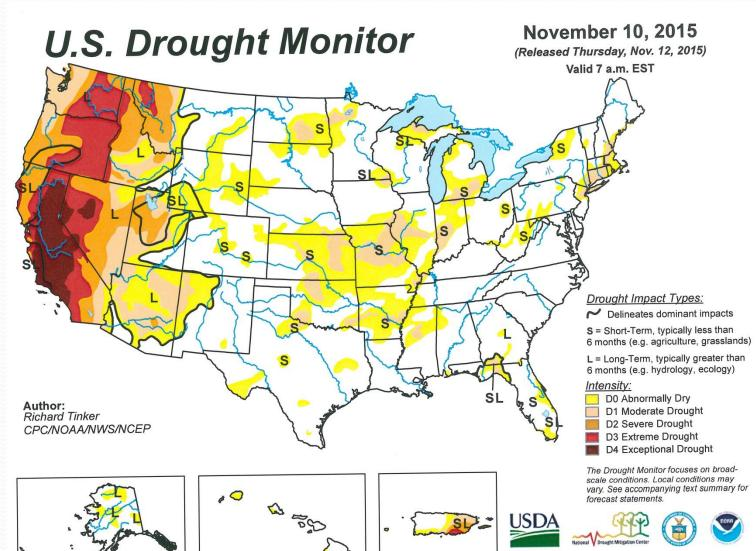
Today's Topics

- How are we doing?
- How does the future look?

May's Drought Map



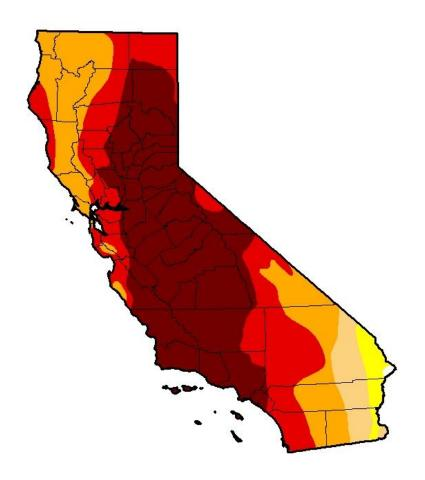
Current Drought Map



http://droughtmonitor.unl.edu/

California Drought Map

U.S. Drought Monitor California



November 10, 2015

(Released Thursday, Nov. 12, 2015) Valid 7 a.m. EST

Drought Conditions (Percent Area)

| | 내용 한 전 (1) (프리) (1) (1) (1) (1) (1) (1) (1) (1) (1) (| | | | | |
|--|--|--------|-------|-------|-------|-------|
| | None | D0-D4 | D1-D4 | D2-D4 | D3-D4 | D4 |
| Сиптепт | 0.14 | 99.86 | 97.33 | 92.27 | 70.55 | 44.84 |
| Last Week 11/3/2015 | 0.14 | 99.86 | 97.33 | 92.27 | 70.55 | 44.84 |
| 3 Month's Ago 8/11/2015 | 0.14 | 99.86 | 97.35 | 92.36 | 71.08 | 46.00 |
| Start of Calendar Year 12302 014 | 0,00 | 100.00 | 98.12 | 94.34 | 77.94 | 32.21 |
| Start of Water Year 9/29/2015 | 0.14 | 99.86 | 97.33 | 92.36 | 71.08 | 46.00 |
| One Year Ago 11/11/2014 | 0.00 | 100.00 | 99.72 | 94.42 | 79.69 | 55.08 |

Intensity:



The Drought Monitor focuses on broad-scale conditions. Local conditions may vary. See accompanying text summary for forecast statements.

Author:

Richard Tinker CPC/NOAA/NWS/NCEP



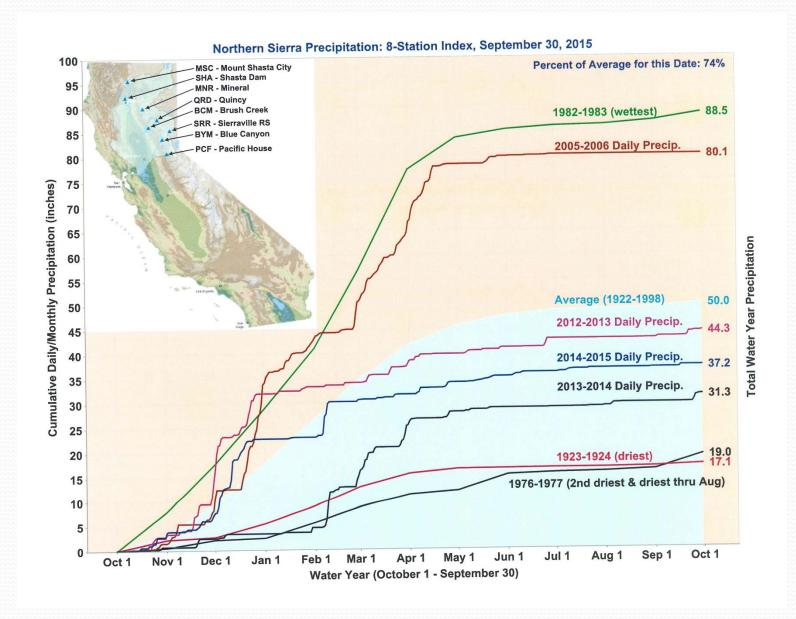




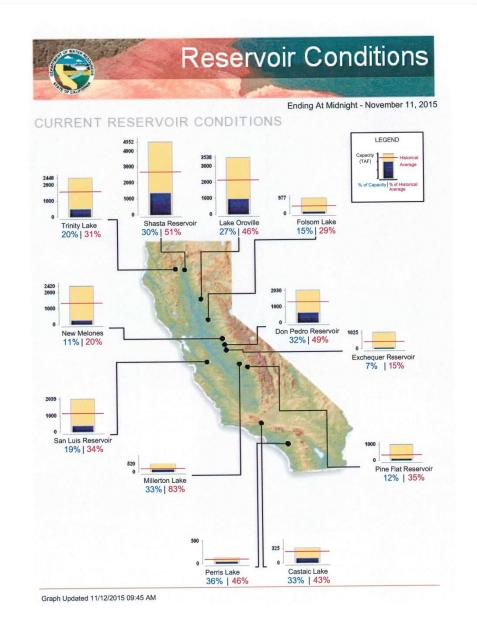


http://droughtmonitor.unl.edu/

State Water Project



State Water Project



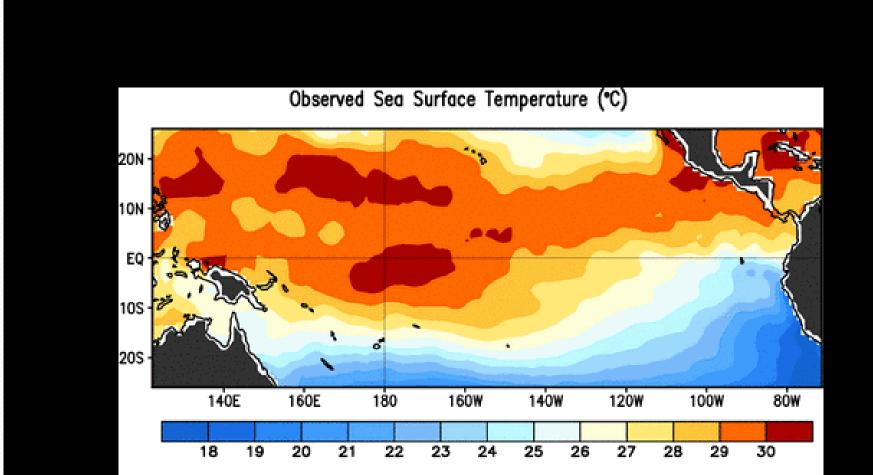
Local Supply Outlook

- We'll make it through this year
- Some Market Water was available
- Local Reservoirs are still available
- Conservation has been Effective

El Nino

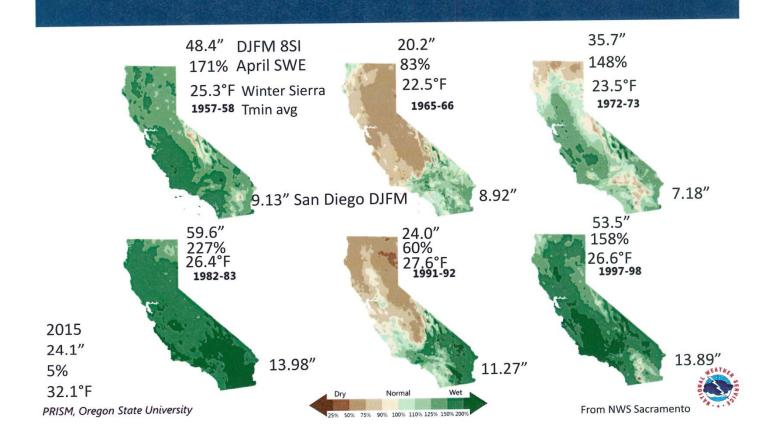
- Large-scale ocean-atmospheric climate interaction linked to a periodic warming in sea surface water temperatures across the central and east-central Equatorial Pacific Ocean
- In the past, strong El Nino's have been linked to increased rainfall in California

El Nino

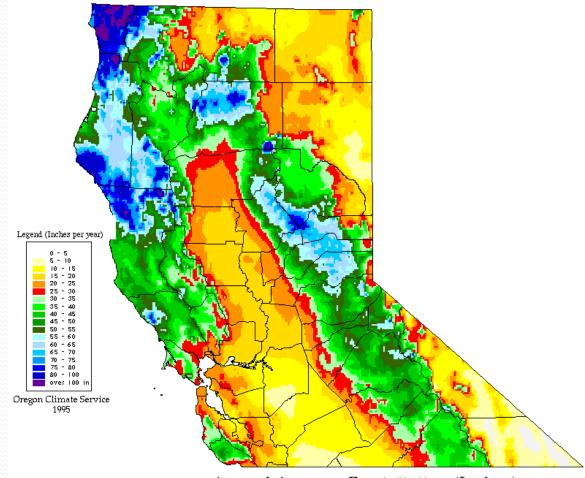


El Nino





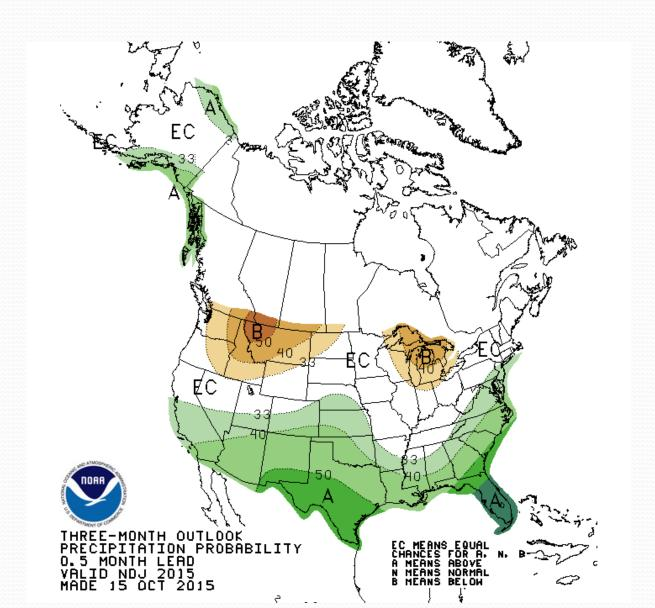
Napa County Averages Between 20" and 50"



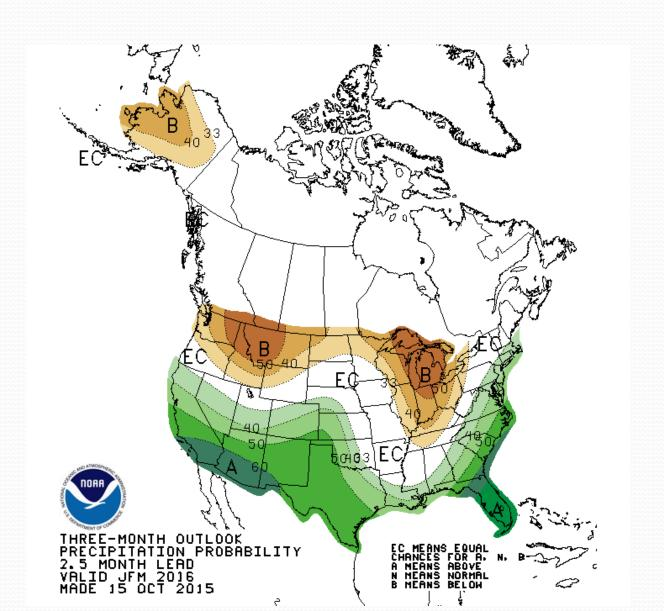
Annual Average Precipitation (Inches), Northern California

Period: 1961-1990

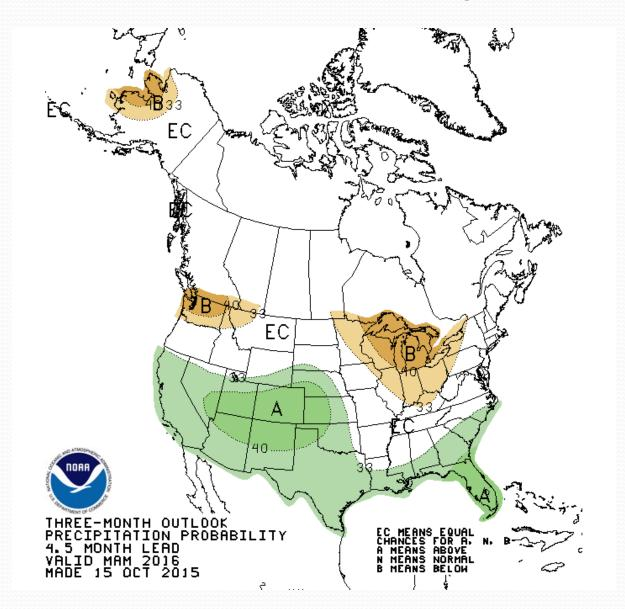
Rainfall Forecast Nov – Dec - Jan



Rainfall Forecast Jan – Feb - Mar



Rainfall Forecast Mar - Apr - May



Questions?