### **Drought Update**

Napa County Flood Control and Water Conservation District

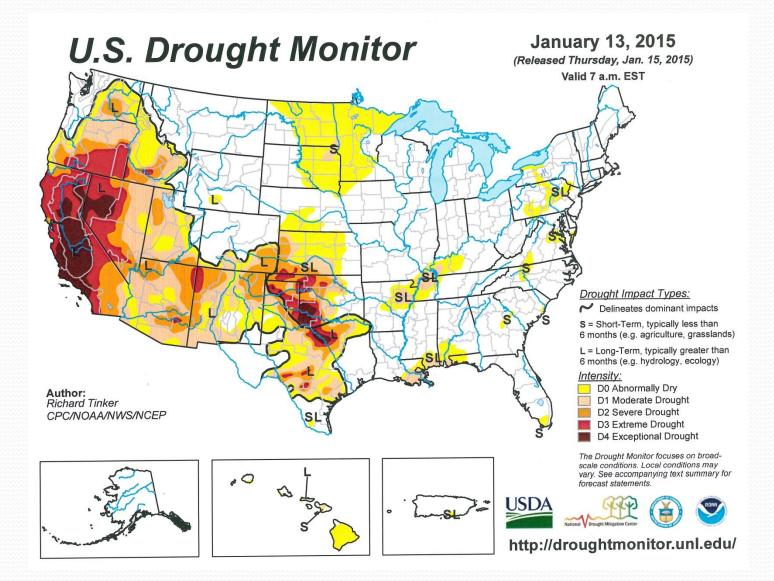
WICC Meeting

January 22, 2015

### **Drought Topics**

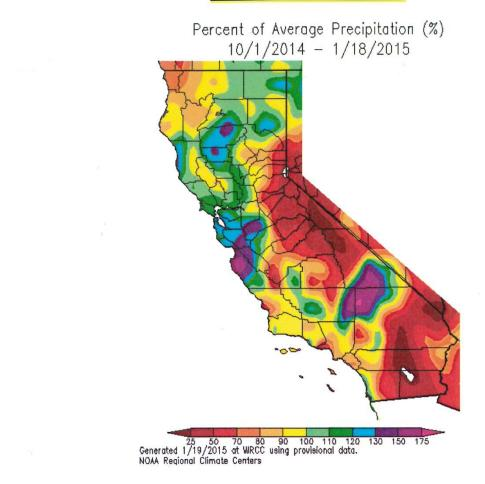
# How are we doing so far?How does the future look?

### **Current Drought Map**



### **Precipitation to Date**

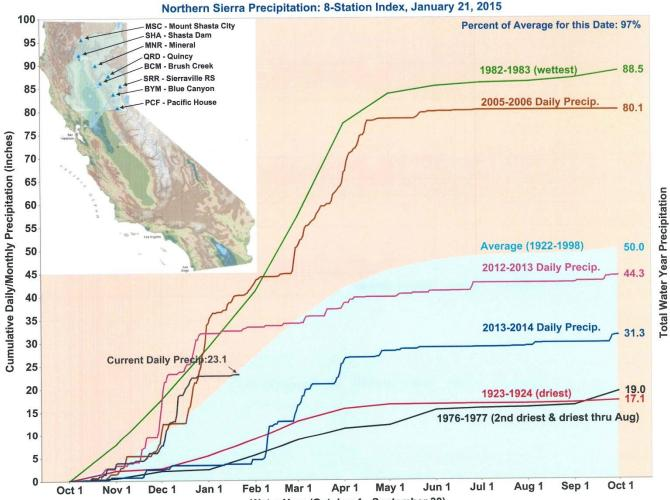
Statewide Precipitation Conditions



### **State Water Project**

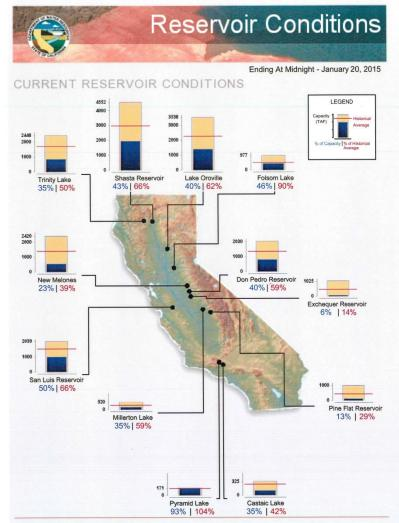
- Initial Allocation 10%
- North Of Delta Allocation increased to 25%
- Our First NOD Allocation
- Most other contractors at 15%

#### **State Water Project**



Water Year (October 1 - September 30)

### **State Water Project**

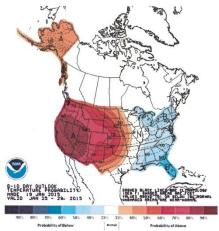


Graph Updated 01/21/2015 01:45 PM

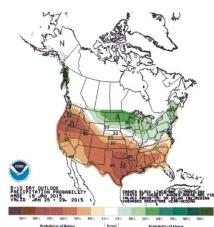
### 6 to 10 Day Forecast

#### 21 Jan 2015 Update from DWR Snow Surveys Section - Weather, Climate, and Hydrology

1-5 Day Weather Outlook: Dry

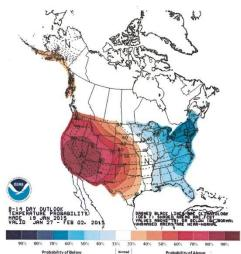


<u>6-10 Day Temperature Outlook (Jan 25 – Jan 29)</u> suggests well above normal temperatures for all of California.

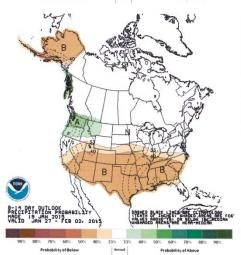


6-10 Day Precipitation Outlook (Jan 25-Jan29): suggests below normal precipitation for all of California

### 8 to 14 Day Forecast



<u>8-14 Day Temperature Outlook</u> (Jan 27 – Feb 2) : Suggests above normal temperatures statewide.

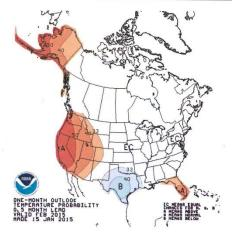


<u>8-14 Day Precipitation Outlook (Jan 27 – Feb 2):</u> suggests below normal precipitation for California with normal probabilities of precipitation in N. California

12Z GFS on 1/20/2015 shows precipitation returning to Sierra region on 2/1/2015-2/4/2015 (very end of model run)

### 30 Day Forecast

#### **30-Day Temperature and Precipitation Outlooks**

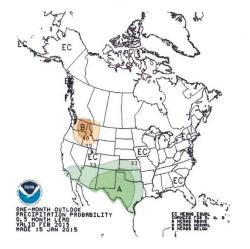


#### <u>30 – Day Temperature Outlook</u>

(15 Jan 2015) – suggests increased chances of above normal temperatures for Feb. 2015 for all of California.

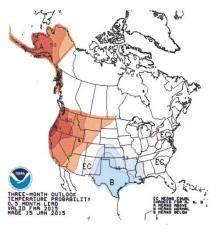
#### 30 - Day Precipitation Outlook

(15 Jan 2015) – suggests increased chances of above normal precipitation for Southern California.



### 90 Day Forecast

#### 90-Day Temperature and Precipitation Outlooks



#### THEEFER FUNCTION OUT RECOMPLIATY WE TO THE COMPLICATION THEEFER FUNCTION TO THE COMPLIATY WE TO THE COMPLICATION THE COMPLETE THE COMPLICATION THE COMPLETE THE COMPLETE

#### 90 Day Temperature Outlook

(15 Jan2015) – suggests increased chances of above normal temperatures for Feb thru April 2015 for all of California.

#### 90 Day Precipitation Outlook

(15 Jan 2015): suggests increased chances of above normal precipitation for Feb thru April 2015 for Southern California.

## **Questions?**